TOILET PARTITIONS

The material of choice for high-traffic areas and high-abuse applications, or where moisture is a consideration.



Global Partitions brings you the best and most cost-effective solid plastic partitions available. Our partitions, available in our classic **Pebble Grained** texture, durable **Tough Texture™ (TT)** and designer **Hammered** finish, start in our plastics extrusion plant, where we form our High Density Polyethylene panels (HDPE) on state-of-the-art fabrication equipment. Total control of the solid sheet production allows us to expedite production of our partitions, providing them in as little as 48 hours. It also allows us to add compounds such as antimicrobial agents or flame retardants as needed. And our most popular colors are available in 100% postconsumer recycled material.

For the floor anchored/overhead braced style, Global Partitions offers the **Easy-Stall Shoe** for a fast and strong installation.





GLOBAL SOLID PLASTIC (HDPE) PARTITIONS

Solid plastic toilet partitions are the ideal choice for high traffic areas. They are environmentally safe and sanitary, never need painting, and will not easily dent or chip. Plus, with the textured finishes available on the colors listed on page 3, any effect of vandalism is greatly reduced. It is the material of choice for ease of maintenance.

HDPE solid plastic is waterproof and unaffected by high humidity or corrosive environments and since it is solid material it will not delaminate. Most commercial cleaning agents will not damage the surface.

HDPE solid plastic has homogeneous color and material compound throughout. An aluminum heat sink strip is applied as standard to the bottom edge of all doors and panels.

LEED

Selecting Global solid plastic partitions can help you obtain LEED credits.

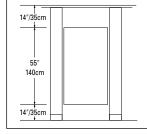
Global Partitions products contribute to LEED certification points as follows:

- Recycled Content: MR4.1 and MR4.2
- Low Emitting Materials: EQ 4.4

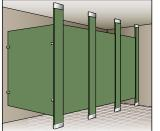
STYLES AVAILABLE:

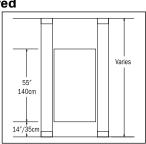
Floor Anchored/Overhead Braced





Floor and Ceiling Anchored

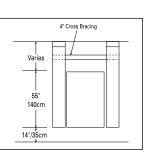




Ceiling Hung

2





PRIVACY AND URINAL SCREENS

Privacy and Urinal Screens are available in seven, easy to maintain mounting configurations: wall hung, ceiling hung, floor-mounted post, floor-mounted pilaster, floor and ceiling post, floor mounted/overhead braced, and floor and ceiling pilaster.








Floor Anchored Screens

Post-Mounted Screens

SHOWER DIVIDERS AND DRESSING BOOTHS

Global Partitions' Shower Dividers and Dressing Booths are strong and durable to hold up in public shower areas, resisting penetration by water, steam, mildew, odors and soap. The clean, modern design is attractive as well.






Physically Challenged Specially designed units are available for the physically challenged, with a wider front entry for easy wheelchair access.

COLOR SELECTION:

White 9201	Cream 9235	Ivory Essence Speckle 9500	Tan 9202*	Mocha 9212	Metallic Bronze 9513
Moss 9233*	Olive 9223	Hunter Green 9508	Azure 9231	Blue 9509	Burgundy 9211
Folkstone Grey 9400	Grey 9200*	Metallic Silver 9511	Charcoal 9237*	Black 9205*	Black Confetti 9217

*Available in 100% post-consumer recycled material


AVAILABLE FINISHES:



Pebble Grained Available in all non-metallic colors



Tough Texture™ (TT) Available in all non-speckled colors with additional lead time



Hammered Stocked in silver and bronze. Available in all non-speckled colors with additional lead time.

Note: All solid colors are available in all textures with longer lead times and minimum order requirements

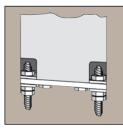
WE'VE GOT THE PRODUCT AND HARDWARE CHOICES TO MATCH ANY APPLICATION



HINGES

- 8" AluminumVault
- Continuous
 Stainless Steel

Integral
 All Available With Lift
 Emergency Access



FLOOR STUD MOUNTING SYSTEM

Heavy-duty 5/16" diameter mounting studs adjust height and level pilasters by turning the locknut adjusters. For use with stainless steel shoe.





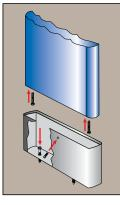


STRIKE/KEEPERS

6"
Wrap-Around

• VANDAL-RESISTANT FASTENERS

CONTINUOUS BRACKETS
 Available in Aluminum, Stainless Steel
 and Plastic (same colors as plastic shoe)



EASY-STALL SHOE

- For floor anchored
- overhead braced
 Easily adjusted leveling bolt
- True concrete anchor screws designed for lasting holding power
- Anchor rated at 2770 lbs. pullout strength

For use with Type 304 stainless steel or plastic mounting shoe

PLASTIC MOUNTING SHOE

For Easy-Stall Shoe

- Available in:
- Cream 9235Blue 9509
- Blue 9509Metallic Silver 9511
- Black 9205



Visit us on the web, globalpartitions.com for our complete line of partitions.



Visit Global Partitions' affiliated companies, American Specialties, Inc. and ASI Storage Solutions, at americanspecialties.com and asistorage.com, respectively, for all your washroom and storage needs.



ADA CODE REQUIREMENTS:

Global Partitions has been a pioneer in the design of facilities for the physically challenged. Our engineers stand ready to assist in layout design to meet code or special requirements.

SPECIFICATIONS

If you need complete specifications or additional information, you will find it on our website: globalpartitions.com.

As always, Global Partitions' customer service is ready to assist you with any and all needs!

The color charts shown in this catalog are printed reproductions and are for descriptive purposes only. Color selection cards are available upon request. Global Partitions reserves the right to change specifications and products without notice.



Global Partitions 2171 Liberty Hill Road, Eastanollee, GA 30538 Tel: 706.827.2700 Fax: 706.827.2710 E-mail: sales@globalpartitions.com Web: globalpartitions.com